













TRULY BESPOKE

WHEELCHAIR ACCESSIBLE LEISURE VEHICLES

# LIVE. LIFE. UNLIMITED.

### ABOUT COACHBUILT

Coachbuilt is the industry leading & award winning manufacturer of truly bespoke wheelchair accessible leisure

vehicles.

Our wheelchair accessible ranges include:

LIV. Motorhomes

LIV. Touring Caravans

WAIV. Campervans

WAIV. Everyday Vehicles







### OUR MISSION

Our mission is to provide life-changing solutions to wheelchair accessible travel to improve the lives of others whilst empowering Great Britain to be the most wheelchair accessible place to visit and travel by road.

# FREEDOM. INDEPENDENCE. ADVENTURE.











terms.'









'Our world has become

a larger place with the

independent & to have

adventures on our own

freedom to be

# LIV. MOTORHOMES

### TRULY BESPOKE WHEELCHAIR ACCESSIBLE TRAVEL

Each LIV. Motorhome is bespoke designed and crafted to meet your exact requirements.

LIV. Motorhomes are designed with your freedom, independence & adventure in mind.

Imagine taking your 'home from home' wherever your travel, ensuring everything you need is to hand.

......Wherever the road leads.

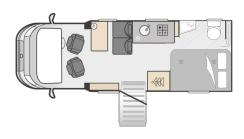
- > Day Tripping
- ➤ Sporting Events
- > Festivals
- ➤ Shopping Trips
- ➤ Long Distance Travel
- ➤ Visiting Friends & Family
- > Pursuing Hobbies & Passions
- > Quintessential Trips around the UK & Europe

...... Or just getting off the beaten track

'the most empowering thing
we ever did was to stop our
reliance on one-size-fits-all
accommodation.
We now own our own
independence.'



#### LIV. SWIFT FDGF 464



BERTHS: 2 or 4

LENGTH: 6.75m

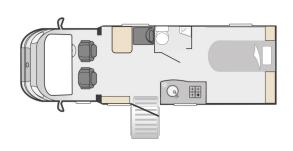
DRIVING LICENCE: B

This compact model is ideal for couples looking for a taste of adventure, whilst ensuring all the comforts of home are 'on board'.

#### PERFECT WITH

Ceiling track hoists, shower/commode style seat, six way seat, driver hand controls, profiling and height adjustable bed.

#### LIV. SWIFT EDGE 476

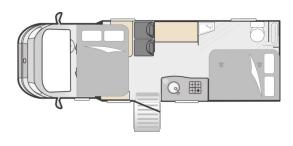


BERTHS: 3 LENGTH: 7.32m DRIVING LICENCE: C' A perfect layout ideal for Day-Tripping and Holidays alike, this rear fixed Island Bed model provides a spacious rear bedroom with access either side

#### PERFECT WITH

Ceiling track hoist, wheelchair restraint system, six way seat, driver hand controls, profiling and height adjustable bed and four point travel harness.

### LIV. SWIFT EDGE 494



LENGTH: 7.32m

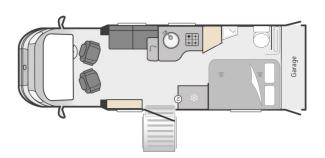
DRIVING LICENCE: C1

The perfect layout for families an couples looking for a mid-sized motorhome fitted with a practical and flexible layout, with a great sized wet room area.

PERFECT WITH

Ceiling track hoist, wheelchair restraint system, six way seat, driver hand controls, profiling and height adjustable bed and four point travel harness.

#### LIV. SWIFT ESCAPE 664



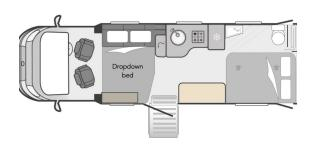
LENGTH: 7.84m

A fantastic layout for couples boasting a large full height and width garage, beautifully appointed with modern finishes.

#### PERFECT WITH

Ceiling track hoist, wheelchair restraint system, six way seat, driver hand controls, profiling and height adjustable bed.

#### LIV. SWIFT ESCAPE 674

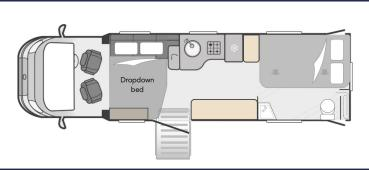


LENGTH: 8.22m
DRIVING LICENCE: C1

A spacious four berth layout with integrated drop down bed and rear fixed bed, this modern and popular layout is ideal for couples and families alike. PERFECT WITH

Ceiling track hoist, wheelchair restraint system, six way seat, driver hand controls, profiling and height adjustable bed, shower seat/commode, shower table.

#### LIV. SWIFT KONTIKI EB

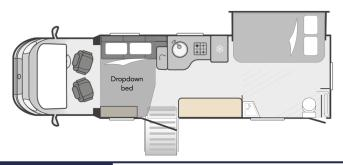


BERTHS: 6 LENGTH: 8.96m DRIVING LICENCE: C1 A spacious layout with drop down bed & rear fixed bed is based on a Tag-Axle model built to the highest specification boasting a contemporary finish.

#### PERFECT WITH

Ceiling track hoist, wheelchair restraint system, six way seat, profiling & height adjustable bed, shower seat/commode & shower table.

#### LIV. SWIFT KONTIKI SO



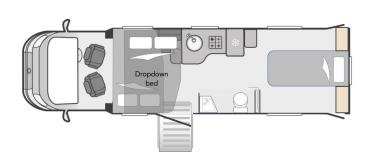
LENGTH: 8.96m

The perfect layout for families an couples looking for a mid-sized motorhome fitted with a practical and flexible layout, with a great sized wet room area.

PERFECT WITH

ceiling track hoist, wheelchair restraint system, six way seat, driver hand controls, profiling and height adjustable bed.

#### LIV. SWIFT KONTIKI IB



LENGTH: 8.96m

A practical & spacious layout offering a large rear island bed & central shower room a perfect layout for those requiring side to side access for personal care.

PERFECT WITH

Ceiling track hoist, wheelchair restraint system, six way seat, driver hand controls, profiling and height adjustable bed, four point travel harness.

# TAILOR MADE TRAVEL

### **INDEPENDENT LIVING**

We all work hard to ensure our home is the most accessible and comfortable place for us & we at Coachbuilt believe accessibility & compromise-free comfort should be available to you wherever you travel.

Our LIV. Motorhomes & LIV. Caravans are designed to incorporate the independent living equipment you need to ensure your 'Home from Home' works for you;

- ➤ Ceiling track hoists
- ➤ Wheelchair cassette lifts
- > Profiling & height adjustable beds
- ➤ Wet-rooms
- > Wheelchair restraint systems
- ➤ In cab-docking systems
- > Drive from wheelchair
- ➤ 12v slide out walls
- > Shower & changing tables
- > Integrated respiratory systems
- > Driver hand controls
- ➤ Six-way seats

..... & much much more















# LIV. CARAVANS

'We didn't realise
with were making
life-long memories –
we just thought we
were having fun'



### A TRULY BESPOKE 'HOME FROM HOME'

Each LIV. Caravan by Coachbuilt is bespoke designed and crafted to meet your exact requirements.

Our LIV. Caravans are designed with your freedom, independence & adventure in mind.

Wherever the road leads.

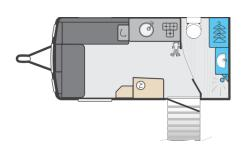
### BE FLEXIBLE. BE INDEPENDENT.

Make holidays a pleasure by towing your own accommodation that has been designed to meet your exact requirements, for short breaks or long holidays alike.

Join in with the caravan revolution & travel with confidence safe in the knowledge that everything you need is to hand.

Our LIV. Caravans offer spacious & practical accommodation with a touch of luxury & opulence.

#### LIV. SWIFT SPRITE ALPINE 2

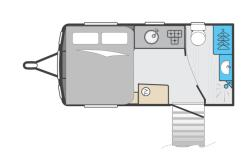


BERTHS: 2 LENGTH: 6.05m This compact model is ideal for couples looking for a taste of adventure, whilst ensuring all the comforts of home are 'on board'.

PERFECT WITH

Ceiling track hoists, shower/commode style seat.

#### LIV. SWIFT SPRITE ALPINE 4



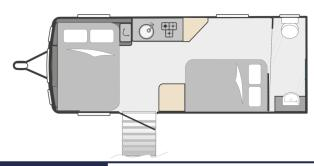
BERTHS: 4
LENGTH: 6.45m
MTPLM: 1.400kas

A compact caravan with the most practical of wheelchair accessible layouts, lightweight, modern and contemporary.

#### PERFECT WITH

Ceiling track hoists, shower/commode style seat, changing table, profiling and height adjustable bed

#### LIV. SWIFT SPRITE GRANDE MAJOR 4

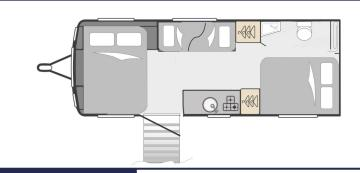


BERTHS: 4 LENGTH: 7.54m The perfect four berth caravan for families and couples alike, boasting a private rear transverse wet room and a spacious bedroom and lounge.

PERFECT WITH

Ceiling track hoists, shower/commode style seat, profiling and height adjustable bed.

#### LIV. SWIFT SPRITE GRANDE QUATTRO FB



BERTHS: 6 LENGTH: 7.98m

MTPLM: 1,800kgs

The ultimate family layout with dinette and bunk beds boasting a large wet-room and end bedroom.

Beautifully appointed with a modern design.

PERFECT WITH

Ceiling track hoists, shower/commode style seat, profiling and height adjustable bed.

### WAIV. EVERYDAY TRAVEL

### ULTIMATE WHEELCHAIR ACCESSIBLE TRAVEL

Truly bespoke wheelchair accessible vehicles designed to eliminate your reliance on 'one-size fits all' accessible facilities when away from home.

Safe & stylish everyday wheelchair accessible travel

Hygienic & practical on board toileting & changing

A safe space for respite & relaxation whilst away from home

Simple & hassle free long distance travel and everyday travel



# INDEPENDENCE ON-BOARD

Revolutionise your everyday travel with our wide range of on-board Independent Living Solutions.

- > Wheelchair cassette lifts
- > Wheelchair restraint systems
- ➤ Six-way seats
- > In-Cab docking stations
- > Driver hand controls
- Wet-rooms
- ➤ Shower & changing tables
- > Ceiling track hoists



# WAIV. EVERYDAY TRAVEL

#### WAIV. VW TRANSPORTER RP



SEAT-BELTS: 6

SIDE ACCESS

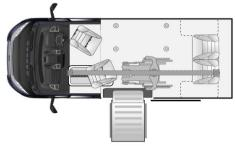
The perfect wheelchair accessible everyday vehicle, offering spacious & flexible seating and travel system.

#### **OPTIONAL EXTRA'S**

Six-way seat, Kitchenette (in lieu of dinette seats), Ceiling track hoist

#### WAIV. VW TRANSPORTER CT





SIDE ACCESS
LONG WHEELBASE

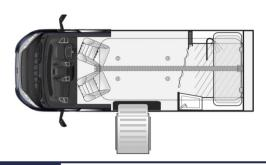
Ultimate wheelchair accessible layout with ceiling track hoist permitting transfer into passenger seat.

#### OPTIONAL EXTRA'S

Six-way seat, Kitchenette, Ceiling track hoist

#### WAIV. VW TRANSPORTER ST





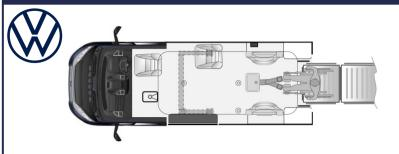
SIDE ACCESS

Travel with all your personal care facilities on board, this multi passenger vehicle offers a full wet-room with changing table and ceiling track hoist.

#### OPTIONAL EXTRA'S

Six-way seats, Kitchenette, Additional seats

#### WAIV. VW TRANSPORTER RR



SEAT-BELTS: 6

REAR ACCESS

ONG WHEELBASE

This rear access model offers a great layout for multipassenger travel, complete with ceiling track hoist and in-cab wheelchair restraint travel.

#### **OPTIONAL EXTRA'S**

Six-way seats, Kitchenette (in lieu of seats)


# WAIV. MONZA

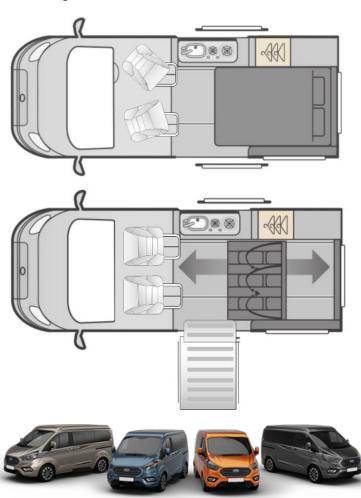
# ACCESSIBLE ADVENTURE

The iconic campervan is synonymous with outdoor adventure and wanderlust travel.

Coachbuilt are proud to mix the world of accessible travel and 'van-life' together with our WAIV. Monza wheelchair

accessible campervan.





# AWARD WINNING INNOVATIONS

Coachbuilt are the proud winners of the Queens Award for Innovation, the Queens Award is one of the most prestigious business awards in the UK.

The Queen's Award is a highly sought after award with only truly outstanding & innovative companies receiving such an honour.

Our design process & innovative wheelchair accessible vehicles were recognised as a new genre of vehicle improving accessibility for individuals throughout the UK & Europe promoting social mobility & enhancing the accessible travel in the UK & beyond.





### OUR VISION

We at Coachbuilt are constantly innovating & designing creative solutions to provide truly bespoke wheelchair accessible vehicles to suit every requirement & budget.

Our aim is to widen accessible travel beyond the stereotypical 'one-size-fits-all' accessible facilities and accommodation in the UK and Europe.

To provide hassle-free, independent travel for individuals & families alike, where inclusion & confidence is at the heart of every road trip & holiday.

# COACHBUILT ENGINEERING

### BY YOUR SIDE FOR EVERY JOURNEY

Coachbuilt offer a dedicated service & repair centre dedicated to ensure your Leisure Vehicle is in perfect condition & maintained to the highest industry standard.

We will service & maintain your Leisure Vehicle from our manufacturing centre based in Nuneaton, Warwickshire.



- > Annual Habitation Servicing
- ➤ Gas Soundness Certification
- > Water Ingress Checks & Repairs
- ➤ Accident Repairs
- > Leisure Upgrades & Installations

### DISCOVER MORE AT

www.coachbuiltrepaircentre.co.uk



# COACHBUILT ENGINEERING

### LEISURE VEHICLE ACCESSORIES

Are you looking for extra out of your Leisure Vehicle?

#### WE'VE GOT YOU COVERED

We offer a comprehensive range of Leisure Vehicle Accessories, each designed to enhance your enjoyment and use of your Motorhome or Caravan.

- > E&P Hydraulic Levelling
- ➤ VB Air Suspension
- > Habitation Air Conditioning
- ➤ I PG Gas
- > 12v Slide Out Walls
- > 12v Canopy Awnings
- > Satelitte Systems
- ➤ Motorhome Wi-Fi
- > Security Systems, Alarms & Trackers
- Reversing Camera's



www.coachbuiltrepaircentre.co.uk





















# COACHBUILT

LIVE. LIFE. UNLIMITED.

W W W . C O A C H B U I L T G B . C O . U K
I N F O @ C O A C H B U I L T G B . C O . U K

024 7634 1196

KELSEY CLOSE, NUNEATON, WARWICKSHIRE, CV11 6RS

Coachbuilt is a trading style of Coachbuilt GB Ltd.

DISCLAIMERL This brochure does not constitute any offer by Coachbuilt GB Ltd (Coachbuilt). Coachbuilt GB Ltd reserves the right to alter specifications and prices at any time as materials and conditions demand. All schematics and images are for illustration purposes only. All props are for photographic purposes and are not included in the specification. Issued October 2022.